

# SURCHARGES WARRANTIES FABRICS









Support 1300 183 910 support@two-australia.com two-australia.com/support-centre

Shutters. Roller Blinds. Curtains. Outdoor Shades.



# Highprofile Interior Shutters

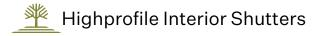
# Surcharges

PELMET	PRICE	CLASSIC	ELEMENTS	POLY	AVENIR	COLOURS	PRICE	CLASSIC	ELEMENTS	POLY	AVENIR
Timber Headboard - Custom	\$21.20 / Linear Metre	<b>✓</b>	<b>√</b>	<b>√</b>	<b>√</b>	Custom Colour - Dulux World of Colour Series II Fandeck	\$106.00 / Order Unique	1	<b>✓</b>	<b>✓</b>	1
Timber Headboard - Multi-fold Pelmet & Tracking	\$68.90 / Linear Metre	<b>✓</b>	<b>√</b>	1	<b>✓</b>	Custom Colour To Sample	\$265.00 / Order Unique	<b>✓</b>	<b>✓</b>	<b>✓</b>	-
Timber Headboard - Sliding Pelmet for 1 or 2 Tracks	\$127.90 / Linear Metre	<b>✓</b>	<b>✓</b>	1	<b>✓</b>	Custom Colour Match Return Sample	\$132.50 / Order Unique	<b>V</b>	<b>✓</b>	<b>✓</b>	-
Timber Headboard - Sliding Pelmet for 3 Tracks	\$169.60 / Linear Metre	<b>✓</b>	<b>✓</b>	<b>✓</b>	<b>✓</b>	Custom Colour Orders Under 5m2	\$42.40 / SQM	-	-	-	<b>✓</b>
Aluminium Headboard - Multifold with Fascia and Tracking	\$133.60 / Linear Metre	-	-	-	<b>✓</b>	Custom Sheen Levels (Excludes Basswood stained)	\$106.00 / Order Unique	<b>✓</b>	<b>✓</b>	-	
Aluminium Headboard - Sliding Pelmet for 1 or 2 Tracks	\$180.20 / Linear Metre	-	-	-	<b>✓</b>	Colour Match Stickers (Excludes Basswood stained)	\$21.20 / Order	<b>✓</b>	<b>✓</b>	<b>✓</b>	1
Aluminium Headboard - 115mm	\$27.60 / Linear Metre	-	-	-	<b>✓</b>	TIMBERS, CHANNELS, ANGLES & POSTS	PRICE	CLASSIC	ELEMENTS	POLY	AVENIR
Aluminium Headboard - 150mm	\$32.90 / Linear Metre	-	-	-	<b>✓</b>	Poly Packers	\$2.15 / Linear Metre	<b>✓</b>	<b>√</b>	<b>√</b>	<b>V</b>
Aluminium Headboard - 190mm	\$44.55 / Linear Metre	-	-	-	<b>✓</b>	Highprofile Standard Timbers (FOC Classic or Elements)	\$5.30 / Linear Metre	<b>✓</b>	<b>✓</b>	<b>✓</b>	<b>/</b>
Aluminium Sideboard	\$44.55 / Linear Metre	-	-	-	<b>✓</b>	Custom Timbers - Up to 52 x 250 mm	\$42.40 / Linear Metre	<b>✓</b>	<b>✓</b>	<b>√</b>	1
Headboard Bracket 75 mm	\$5.30 Each	<b>✓</b>	✓	1	<b>✓</b>	Standard U Channel Top & Bottom (Extras)	\$10.60 / Linear Metre	-	-	-	1
Headboard Bracket 100 mm	\$8.50 Each	<b>✓</b>	✓	1	<b>✓</b>	Large U Channel Top & Bottom (Extras)	\$21.20 / Linear Metre	-	-	-	1
Headboard Bracket 135 mm	\$12.75 Each	✓	<b>✓</b>	1	<b>✓</b>	All Angles	\$21.20 / Linear Metre	-	-	-	<b>✓</b>
Headboard Bracket 180 mm	\$15.90 Each	✓	✓	1	<b>✓</b>	Post 50 x 50 mm	\$26.50 / Linear Metre	-	-	-	_/
Shelf Bracket	\$21.20 / Linear Metre	<b>✓</b>	<b>✓</b>	<b>✓</b>	<b>✓</b>	Flat Bar 50 x 3 mm	\$10.60 / Linear Metre	-	-	-	<b>✓</b>
TRACKING	PRICE	CLASSIC	ELEMENTS	POLY	AVENIR	FLY-SCREENS	PRICE	CLASSIC	ELEMENTS	POLY	AVENIR
Multifold Track Only	\$47.70 / Linear Metre	<b>✓</b>	<b>✓</b>	<b>✓</b>	<b>✓</b>	Timber Fly-screen Beading	\$42.40 / Panel	<b>~</b>	<b>✓</b>	<b>✓</b>	-
Sliding Track Only	\$90.10 / Linear Metre	<b>✓</b>	<b>✓</b>	<b>✓</b>	<b>✓</b>	Fly-screen Pre-Assembled Unit - Fibreglass Mesh	\$63.60 / Panel	~	<b>✓</b>	<b>✓</b>	<b>/</b>
Bottom Track Recessed	\$21.20 / Linear Metre	<b>✓</b>	<b>✓</b>	<b>✓</b>	<b>✓</b>	Fly-screen Pre-Assembled Unit - Aluminium Mesh	\$106.00 / SQM	<b>✓</b>	✓	_	1
White Powder Coat Tracks	\$12.75 / Linear Metre	<b>✓</b>	✓	<b>✓</b>	<b>✓</b>	BLADES	PRICE	CLASSIC	ELEMENTS	POLY	AVENIR
Custom Powder Coated Tracks	\$19.90 / Linear Metre	-	-	-	<b>✓</b>	Urban 89 mm Blade	\$15.90 / SQM	<b>V</b>	-	-	-
SHAPES	PRICE	CLASSIC	ELEMENTS	POLY	AVENIR	Blade Stay	\$19.10 Each	-	-	-	
Special Shapes	\$318.00 / Opening	<b>✓</b>	<b>✓</b>	1	-	Blade Closure Ring Pull	\$5.30 Each	<b>V</b>	<b>✓</b>	<b>✓</b>	-
French Door Cut Out	\$127.20 Each	<b>✓</b>	<b>✓</b>	1	-	Universal Pull Stick	\$42.40 Each	<b>✓</b>	<b>✓</b>	<b>✓</b>	<b>/</b>
Solid Panel	\$31.80 / Panel	<b>✓</b>	<b>✓</b>	-	-	BOLTS	PRICE	CLASSIC	ELEMENTS	POLY	AVENIR
MISCELLANEOUS	PRICE	CLASSIC	ELEMENTS	POLY	AVENIR	Security Bolt	\$31.80 Each	<b>✓</b>	✓	-	-
Custom Component	\$53.00 Each	<b>✓</b>	<b>✓</b>	-	-	Double Shoot Bolt	\$74.20 / Panel	-	-	-	1
Pivot Hinge in Frame	\$31.80 / Opening	<b>✓</b>	<b>✓</b>	-	-	Flush Bolt	\$53.00 Each	-	-	-	

#### Please Note:

All prices are in AUD and are EX GST





## Warranty Limits

HIGHPROFILE	INSTALLATION		WIDT	Н		HEIGH	т	MID-RAIL	REQUIRED	SPLIT ROTATION		
CLASSIC	METHOD	MIN	MAX	MAX*	MIN	MAX	MAX*	1M-RAIL	2 M-RAIL	64	89	114
	Hinged - All Types	250	1050	1200	400	3000	N/A	1800	2700	1100	1300	1200
	Double Hinged	250	600	700	400	3000	N/A	1800	2700	1100	1300	1200
2-Pac Painted Poplar &	Panel Only	250	1050	1200	400	3000	N/A	1800	2700	1100	1300	1200
Paulownia Timber	Fixed	250	1050	1200	400	3000	N/A	1800	2700	1100	1300	1200
	Sliding	250	1050	1200	400	3000	N/A	1800	2700	1100	1300	1200
	Multi-fold	250	600	700	400	3000	N/A	1800	2700	1100	1300	1200
HIGHPROFILE	INSTALLATION		WIDT	Н		HEIGH	Т	MID-	RAIL	SPLIT	rot <i>A</i>	TION
POLY	METHOD	MIN	MAX	MAX*	MIN	MAX	MAX*	REQU	JIRED	64	89	114
	Hinged - All Types	250	900	950	400	2700	N/A	18	00	1100	1300	1200
	Double Hinged	250	400	450	400	2700	N/A	18	1800		1300	1200
2-Pac Painted	Panel Only	250	900	950	400	2700	N/A	18	00	1100	1300	1200
PVC	Fixed	250	900	950	400	2700	N/A	1800		1100	1300	1200
	Sliding	250	900	950	400	2700	N/A	1800		1100	1300	1200
	Multi-fold	250	550	600	400	2700	N/A	1800		1100	1300	1200
HIGHPROFILE	INSTALLATION		WIDT	Н		HEIGH	т	MID-	RAIL	SPLI	Γ ROT <i>A</i>	TION
AVENIR	METHOD	MIN	MAX	MAX*	MIN	MAX	MAX*	REQ	JIRED	64	89	114
	Hinged - All Types	250	1100	1200	400	3000	N/A	15	00	N/A	1200	N/A
	Double Hinged	250	500	600	400	3000	N/A	15	00	N/A	1200	N/A
Powder Coat	Panel Only	250	1100	1200	400	3000	N/A	15	00	N/A	1200	N/A
Aluminium	Fixed	250	1100	1200	400	3000	N/A	15	00	N/A	1200	N/A
	Sliding	250	1100	1200	400	3000	N/A	15	00	N/A	1200	N/A
	Multi-fold	250	550	600	400	3000	N/A	15	00	N/A	1200	N/A

#### **Product Warranty**

STRUCTURAL	TRUCTURAL COMPONENTS		TANDARD	FINISH	CUSTOM FINISH			
STROCTORAL	COMI ONLIVIO	PAINTED	STAINED	POWDER COAT	PAINTED	STAINED	POWDER COAT	
25 years	3 Years	5 Years	2 Years	10 Years	5 Years	2 Years	5 Years	

HIGHPROFILE	SHPROFILE INSTALLATION		WIDTH			HEIGH	Т	MID-RAIL REQUIRED		SPLIT ROTATION		
CLASSIC	METHOD	MIN	MAX	MAX*	MIN	MAX	MAX*	1M-RAIL	2 M-RAIL	64	89	114
	Hinged - All Types	250	850	900	400	3000	N/A	1800	2700	1100	1300	1200
	Double Hinged	250	550	600	400	3000	N/A	1800	2700	1100	1300	1200
Stained Basswood	Panel Only	250	850	900	400	3000	N/A	1800	2700	1100	1300	1200
Timber	Fixed	250	1050	1200	400	3000	N/A	1800	2700	1100	1300	1200
	Sliding	250	850	900	400	3000	N/A	1800	2700	1100	1300	1200
	Multi-fold	250	550	600	400	3000	N/A	1800	2700	1100	1300	1200

HIGHPROFILE	INSTALLATION	WIDTH			HEIGHT			MID-RAIL	SPLIT ROTATION		
ELEMENTS	METHOD	MIN	MAX	MAX*	MIN	MAX	MAX*	REQUIRED	64	89	114
	Hinged - All Types	250	930	980	400	2700	N/A	1800	1100	1300	1200
	Double Hinged	250	400	450	400	2700	N/A	1800	1100	1300	1200
2-Pac Painted	Panel Only	250	930	980	400	2700	N/A	1800	1100	1300	1200
Poplar & PVC	Fixed	250	930	980	400	2700	N/A	1800	1100	1300	1200
	Sliding	250	930	980	400	2700	N/A	1800	1100	1300	1200
	Multi-fold	250	550	600	400	2700	N/A	1800	1100	1300	1200

- \*The maximum width allowed but is not covered by warranty.
- Classic and Poly panels less than 400mm high will be supplied with loose hinges.
- Classic and Poly panels between 1801 2700mm high, one mid-rail is required to remain under warranty.
- Classic & Poly over 2700mm high, two mid-rails are required to remain under warranty.
- Avenir panels between 1501 3000mm high, one mid-rail is required to remain under warranty.
- If you choose not to specify a mid-rail, the panel will not be covered by warranty.
- Split Rotation is necessary when the panel reaches the maximum height for a particular blade size. For example, the factory will standardly split the control rod for a panel with 64mm blades and a height greater than 1100mm at approximately 550mm to remain under warranty. If you choose not to split the control rod, the panel will not be covered by warranty.



# Weatherwell Exterior Shutters

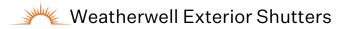
# Surcharges

Surcharges									
PELMET	PRICE	STANDARD	FIXED LOUVRE	CYCLONE RATED	SHAPES	PRICE	STANDARD	FIXED LOUVRE	CYCLONE RATED
Aluminium Headboard - Sliding Pelmet for 1 or 2 Tracks	\$180.20 / Linear Metre	✓	<b>✓</b>	-	Slope Left & Slope Right	\$265.00 / Order Unique	· 🗸	<b>✓</b>	-
Aluminium Headboard - 115mm	\$27.60 / Linear Metre	<b>✓</b>	<b>✓</b>	-	BLADES, CONTROL RODS & STILES	PRICE	STANDARD	FIXED LOUVRE	CYCLONE RATED
Aluminium Headboard - 150mm	\$32.90 / Linear Metre	✓	<b>✓</b>	-	Blade Stay	\$19.10 Each		-	-
Aluminium Headboard - 190mm	\$44.55 / Linear Metre	✓	<b>✓</b>	-	Universal Pull Stick	\$42.40 Each	<b>/</b>	-	-
Aluminium Sideboard	\$44.55 / Linear Metre	✓	✓	-	Dual Clearview Control (64 mm & 89 mm Blad	es) \$21.20 / Pane		-	-
Headboard Bracket 75 mm	\$5.30 Each	✓	<b>✓</b>	-	2.8mm Stile (Available in limited installation m	ethod) -\$10.00 / SQN	1 -	<b>/</b>	-
Headboard Bracket 100 mm	\$8.50 Each	✓	✓	-	CHANNELS, ANGLES & POSTS	PRICE	STANDARD	EIVED I OLIVBE	CYCLONE RATED
Headboard Bracket 135 mm	\$12.75 Each	✓	✓	-	Standard U Channel Top & Bottom (Extras)	\$10.60 / Linear Metre		FIXED LOOVEE	CTCLONE RATED
Headboard Bracket 180 mm	\$15.90 Each	✓	<b>✓</b>	-	Large U Channel Top & Bottom (Extras)	\$21.20 / Linear Metre		-	-
TRACKING	PRICE	STANDARD	FIXED LOUVRE	CYCLONE RATED	All Angles	\$21.20 / Linear Metre			-
Multifold with Fascia and Tracking (Includes Flush Bolts)	\$148.40 / Linear Metre	<b>✓</b>		-	Post 50 x 50 mm	\$26.50 / Linear Metre			-
Sliding Tracks with Fascia for 1 or 2 Tracks	\$159.00	<b>✓</b>	<b>✓</b>		Flat Bar 50 x 3 mm	\$10.60 / Linear Metre			_
Sliding Tracks with Fascia for 3 Tracks	\$217.30	<b>✓</b>			Tat bai 30 x 3 iiiiii	\$10.007 Linear Wetre			
Single Pair Bi-Fold, Stack Bay, Sliding (Single Track)	\$159.00	-	-	<b>√</b>	FLY-SCREENS	PRICE	STANDARD	FIXED LOUVRE	CYCLONE RATED
Sliding Track Only	\$137.80 / Linear Metre	<b>✓</b>		<b>√</b>	Fly-screen Pre-Assembled Unit - Fibreglass M	lesh \$63.60 / Panel	<b>✓</b>	<b>✓</b>	-
Bottom Track Recessed	\$21.20 / Linear Metre	<b>✓</b>	<b>/</b>	-	Fly-screen Pre-Assembled Unit - Aluminium N	minium Mesh \$106.00 / SQM		<b>✓</b>	-
White Powder Coat Tracks	\$12.75 / Linear Metre	<b>✓</b>	<b>✓</b>	-	BOLTS & HANDLE	PRICE	STANDARD	FIXED LOUVRE	CYCLONE RATED
Custom Powder Coated Tracks	\$19.90 / Linear Metre	<b>✓</b>	<b>✓</b>	-	Security Bolt	\$31.80 Each	<b>✓</b>	-	-
COLOURS	PRICE	STANDARD	FIXED I OLIVRE	CYCLONE RATED	Double Shoot Bolt	\$74.20 / Panel	<b>✓</b>	-	-
Custom Colour - Dulux World of Colour Series II Fandeck	\$106.00 / Order Unique	✓ ✓	✓ ✓	-	Standard Flush Bolt	\$53.00 Each	<b>✓</b>	-	-
Custom Colour To Sample	\$265.00 / Order Unique	<b>~</b>		_	Cyclone Rated Flush Bolt	\$159.00 Each	-	-	✓
Custom Colour - Dulux Architectural Colour Selector	\$106.00 / Order Unique	<i>y</i>	<i>y</i>	<u> </u>	Lockable Handle	\$116 Each	<b>✓</b>	-	-
Custom Colour - Dulux Architectural Colour Selector  Custom Colour - Dulux Architectural Colour Selector		-	<b>V</b>	<i></i>	STAND OUT BRACKETS	PRICE	STANDARD	FIXED LOUVRE	CYCLONE RATED
	15% / Order Unique		-	~	Post 50 x 50 - A4050	\$26.50 / Linear Metro			-
Custom Colour Match Return Sample	\$132.50 / Order Unique	<b>/</b>	<b>/</b>	-	Stand Out Bracket - A4048 - Foot	\$8.50 Each		/	_
Custom Colour Orders Under 5m2	\$42.40 / SQM	<b>✓</b>	<b>✓</b>	-	Stand Out Bracket - A4048S - Concealed Foot			/	-
Custom Sheen Levels	\$106.00 / Order Unique	<b>✓</b>	<b>✓</b>	-	Stand Out Bracket - A4049 - Corner Support	\$6.40 Each	<b>/</b>		_
Timber Wrap (Golden Oak)	\$21.20 / Order	<b>✓</b>	-	-	Stand out Bracket - A4049 - Corner Support	φυ.+υ Lacii	•		-
Textured Wrap (Walnut)	\$42.40 / SQM	✓	-	-					

#### Please Note:

• All prices are in AUD and are EX GST





#### Warranty Limits

WEATHERWELL	INSTALLATION		WIDT	Н		HEIGH	Т	MID-RAIL	REQUIRED	SPLIT ROTATION		
STANDARD	METHOD	MIN	MAX	MAX*	MIN	MAX	MAX*	1M-RAIL	2 M-RAIL	64	89	114
	Hinged - All Types	200	900	950	400	3400	N/A	2000	3000	1000	1200	1200
	Double Hinged	200	400	450	400	3400	N/A	2000	3000	1000	1200	1200
Powder Coat or Timber Wrap	Panel Only	200	1500	1600	400	3400	N/A	2000	3000	1000	1200	1200
Exterior Aluminium	Fixed	200	1500	1600	400	3400	N/A	2000	3000	1000	1200	1200
	Sliding	200	1500	1600	400	3400	N/A	2000	3000	1000	1200	1200
	Multi-fold	200	700	750	400	3400	N/A	2000	3000	1000	1200	1200
WEATHERWELL	INSTALLATION	WIDTH		HEIGHT			MID-RAIL REQUIRED		SPLIT ROTATIO		TION	
FIXED LOUVRE	METHOD	MIN	MAX	MAX*	MIN	MAX	MAX*	1M-RAIL	2 M-RAIL	64	89	114
Powder Coat	Panel Only	200	1500	1600	400	3600	N/A	N/A			N/A	
Exterior	Fixed	200	1500	1600	400	3600	N/A	N/A		N/A		
Aluminium	Sliding	200	900	1000	400	3600	N/A	N	/A	N/A		
WEATHERWELL	INSTALLATION		WIDT	Н	HEIGHT			MID-	RAIL	SPLIT	ROTA	TION
CYCLONE RATED	METHOD	MIN	MAX	MAX*	MIN	MAX	MAX*	REQU	JIRED		85	
	Hinged - All Types	300	800	N/A	500	2700	N/A	16	00		N/A	
Powder Coat	Fixed	300	1500	N/A	500	3000	N/A	20	000		N/A	
Exterior	Sliding	300	1500	N/A	500	2700	N/A	16	00		N/A	
Aluminium	Bi-fold	300	800	N/A	500	3000	N/A	16	00		N/A	
	Stack Bay	300	800	N/A	500	2700	N/A	16	00		N/A	

#### **Product Warranty**

STRUCTURAL	COMPONENTS	STANDAR	RD FINISH	CUSTOM FINISH		
STRUCTURAL	COMPONENTS	POWDER COAT	TIMBER WRAP	POWDER COAT		
25 years	3 Years	10 Years	5 Years	5 Years		

- \*The maximum width allowed but is not covered by warranty.
- For Standard panels between 2001 3000mm high, one mid-rail is required to remain under warranty.
- For Standard panels over 3000mm high, two mid-rails are required to remain under warranty.
- For Cyclone Rated panels greater than 1600mm high or 2000mm high for Fixed, one mid-rail is required to remain under warranty.
- If you choose not to specify a mid-rail, the panel will not be covered by warranty.
- Split Rotation is necessary on Standard shutters when the panel reaches the maximum
  height for a particular blade size. For example, the factory will standardly split the control
  rod for a panel with 64mm blades and a height greater than 1000mm at approximately
  500mm to remain under warranty. If you choose not to split the control rod, the panel will
  not be covered by warranty.





BRACKETS	PRICE
RB09 Single Brackets - 40mm & 55mm Projection	Incl. SQM Price
Single Bracket Covers - 40mm & 55m Projection	\$1.10 Pair
RB09 Double Brackets - Standard or Slim	\$17.00 Pair
Double Bracket Covers - Slim	\$5.00 Pair
BOTTOM RAILS	PRICE
D30 Standard & Oval Bottom Rail	Incl. SQM Price
D30 Silent Bottom Rail	\$2.25 / Blind
Teardrop Fabric-Wrapped Bottom Rail	\$15.90 / Blind
DECORATIVE COVERS	PRICE
FRS120 (Standard colours, no fabric wrap)	\$33.40 / Linear Metre
FRS120 (Fabric wrapped)	\$44.55 / Linear Metre
Pelmet 95 (Standard colours, no fabric wrap)	\$55.65 / Linear Metre
Pelmet 95 (Fabric wrapped)	\$66.80 / Linear Metre
CF90 Cassette (Box only)	\$66.80 / Linear Metre
Mounting Rail	\$11.15 / Linear Metre
CHAIN & SPRING OPERATION	PRICE
Metal & Plastic Chains	Incl. SQM Price
Stainless Steel Chain	\$5.85 / Blind
Spring Assist	\$17.00 Each
Easy Spring Air	\$31.50 / Blind
Easy Spring Air - Internal Pull Stick with Wall Clip	\$24.40 Each
EXTRAS	PRICE
Easylink Systems	\$31.80 Each
Wire Guide (Stainless steel wire, D30 bottom rail, must specify face or recess)	\$44.55 / Blind
Side Guides only (Based on drop)	\$66.80 / Linear Metre

ROLLEASE ACMEDA MOTORS	PRICE
Automate Li-ion Zero 1.1 (Battery-operated)	\$153.70 Each
Automate Li-ion Zero 2.0 (Battery-operated)	\$185.50 Each
Automate Li-ion 3.0 (Battery-operated)	\$221.55 Each
Automate E6 (Hard-wired, Electronic)	\$104.95 Each
Automate M6 (Hard-wired, Mechanical)	\$90.10 Each
ROLLEASE ACMEDA CHARGERS	PRICE
USB Wall Charger for Li-ion Zero 1.1 & 2.0 Motors	\$10.60 Each
USB Wall Charger for Li-ion 3.0 Motor	\$21.60 Each
5V Solar Panel	\$104.95 Each
ROLLEASE ACMEDA REMOTES & HUB	PRICE
Push1Channel	\$50.00 Each
Push 5 Channel	\$42.40 Each
Push 15 Channel	\$47.70 Each
Push Pro	\$153.00 Each
Automate RF 5-Channel Wall Switch	\$70.00 Each
Automate Pulse Hub (Suitable for all ARC motors)	\$169.60 Each
TWO WHISPERTECH MOTORS	PRICE
1.1 Nm Whispertech Motor (Battery-operated)	\$153.70 Each
2 Nm Whispertech Motor (Battery-operated)	\$185.50 Each
TWO WHISPERTECH CHARGERS	PRICE
USB-C Charging Cable 3m (Adaptor not included)	\$15.00 Each
TWO WHISPERTECH REMOTE & HUB	PRICE
Whispertech Remote 6 Channel	\$15.00 Each
Bond Bridge Hub	\$190.00 Each

SOMFY MOTORS	PRICE
Sonesse 30 2NM Li-ion RTS (Battery-operated, Not suitable for double brackets)	\$294.21 Each
Sonesse RTS 40mm 3/30 with Molex (Hard-wired, Electronic, Min blind width 595mm)	\$275.60 Each
Altus RTS 40mm 3/30 with Molex (Hard-wired, Electronic, Min blind width 595mm)	\$195.05 Each
LS 40mm 3/30 NON RTS with Molex (Hard-wired, Mechanical, Min blind width 575mm, Use with Home Automation C - BUS Systems)	\$165.40 Each
Sonesse WT 40mm 3/30 NON RTS with Molex (Hardwired, Mechanical, Min blind width 595mm, Use with Home Automation C - BUS Systems)	\$244.90 Each
SOMFY CHARGERS	PRICE
Li-ion Wirefree Charger (V2)	\$20.70 Each
SOMFY REMOTES & HUB	PRICE
Situo 1 Channel	\$77.40 Each
Situo 5 Channel	\$116.53 Each
Smoove 1 RTS Wall Switch 1 Channel	\$61.50 Each

REWORK	PRICE
Cut Down	\$42.40
Reskin (Discount deducted from whole-item cost)	-\$15.90
Other or Additional Work/Parts Required for a Cut Down or Reskin	\$POA

- All prices are in AUD and are EX GST.
- Whispertech motor pricing applies to Colourvue Roller Blind orders only.







# Fabrics

ALL C	COLOURS AVAILABLE
GROUP	FABRIC
1	Duo ( LF) Focus (BO) Kleenscreen (S) Metroshade (BO & LF) One Block (BO) One Screen (S) Sanctuary (BO & LF) Solitaire (BO) Vibe (BO)
2	Aventus 3%, 5%, 10% (S) Balmoral (BO & LF) Barbados (BO) Cascata (BO) Dayscreen 5% (S) Duo (BO) Duo (S) Jersey (BO & LF) Kew (BO) Palm Beach (LF) Solar View (S) Vivid Block (BO) Vivid Shade (S)
3	Kleenscreen (BO) Vibe Metallic (BO) Chatsworth (LF) Le Reve (LF) Linesque (LF) Mantra (LF) Skye (LF) Spectre (LF) Dayscreen 1% (S) Orora FR (S)
4	Chatsworth (BO) Gala (BO) Icon FR (BO) Karma (BO) Le Reve (BO) Linesque (BO) Palm Beach (BO) Serengetti (BO) Serengetti (LF) Dakato (S) Enviro Vision (S)

	SWATCHED FABRICS					
GROUP	FABRIC					
	Focus (BO) Ash, Chalk, Cloud, Coal, Ebony, Espresso, Shell, White					
	Kleenscreen (S) Alloy, Barley, Black, Charcoal, Pure White					
1	Metroshade (BO & LF) Dove/White, Ice Grey, Moonstone, Nougat, Quill					
	Sanctuary (BO & LF) Baltic, Ceramic, Limestone, Mineral, Plaster					
	Vibe (BO) Alloy, Cloud, Coal, Ice, Limestone, Pure, Storm, Terrace					
	Balmoral (BO & LF) Concrete, Dove, Putty, White					
2	Jersey (BO & LF)* Opal, Pavement, Render, Timber					
	Le Reve (LF)					
3	Chalk, Crystal, Sand					
	Linesque (LF) Lilly, Oatcake, Owl, Trellis, Winter					
	Le Reve (BO)* Chalk, Crystal, Sand					
4	Linesque (BO)* Aspen, Blanco, Dove, Soba, Vine					

(BO) = Blockout (LF) = Light Filter (S) = Screen

#### Please Note:

• Fabrics outside of the available range may need to be ordered in, which could lead to an extended lead time for your order.

# Warranty Limits

INSTALLATION	MAX WIDTH (MM)	MAX HEIGHT (MM)	MAX SQUARE METRE	
Face Fit or Recess	3000	3000	9	

# **Product Warranty**

STRUCTURAL	FABRIC	MOTOR	COMPONENTS	RB09 CHAIN DRIVE
5 Years	5 Years	5 Years	5 Years	10 Years







# Colourvue Essentials - Motorised Roller Blinds

Cut Down

Reskin (Discount deducted from whole-item cost)

Other or Additional Work/Parts Required for a Cut Down or Reskin

#### **Fabrics**

# Surcharges

FABRIC - ALL COLOURS AVAILABLE
Focus (BO)
Kleenscreen (S)
Metroshade (BO & LF)
Sanctuary (BO & LF)

Focus (BO) Ash, Chalk, Cloud, Coal, Ebony, Espresso, Shell, White

> Kleenscreen (S) Alloy, Barley, Black, Charcoal, Pure White

Metroshade (BO & LF) Dove/White, Ice Grey, Moonstone, Nougat, Quill

Sanctuary (BO & LF) Baltic, Ceramic, Limestone, Mineral, Plaster

	WHISPERTECH MOTORS	PRICE	
1.1 Nm Whispertech Motor (Battery-operated)		Incl. in Price	
	2 Nm Whispertech Motor (Battery-operated)	Incl. in Price	
	WHISPERTECH CHARGERS	PRICE	
	USB-C Charging Cable 3m (Adaptor not included)	\$15.00 Each	
	WHISPERTECH REMOTE & HUB	PRICE	
	Whispertech Remote 6 Channel	\$15.00 Each	
	Bond Bridge Hub	\$190.00 Each	
	REWORK	PRICE	

(BO) = Blockout	(LF) = Light Filter	(S) = Scree

INSTALLATION	MIN WIDTH (MM)	MAX WIDTH (MM)	MAX HEIGHT (MM)	MAX SQUARE METRE
Face Fit or Recess	550	3000	3000	9

#### **Product Warranty**

Warranty Limits

STRUCTURAL	FABRIC	MOTOR	COMPONENTS	RB09 CHAIN DRIVE
5 Years	5 Years	5 Years	5 Years	10 Years

#### Please Note:

\$42.40

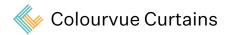
-\$15.90

\$POA

- · All prices are in AUD and are EX GST
- Decorative covers, easy-link, dual brackets and other fabrics are not available for the Essentials program. For a comprehensive selection of roller blind specifications and options, refer to our Colourvue Roller Blind program.







# Fabrics & Maximum Drops

Release 1

GROUP	FABRIC RANGE	TYPE, COMPOSITION & COLOUR	S & WAVE FOLD MAX DROP (MM) WEIGHTED HEM	S & WAVE FOLD MAX DROP (MM) 70 MM HEM	PLEAT & GATHER MAX DROP (MM) WEIGHTED HEM	PLEAT & GATHER MAX DROP (MM) 70 MM HEM
1	Lucern Nettex	Sheer, Weighted, Polyester, Fire Rated White, Cloud, Pewter, Gardenia, Pearl, Black	3230	3080	3100	2950
1	Montreux Nettex	Sheer, Weighted, Polyester, Fire Rated Snow, Pearl, Mist, Steel, Ash, Black	3130	2980	3000	2850
1	Vevey Nettex	Sheer, Weighted, Polyester, Fire Rated Vanilla, Chalk, Smoke, Cement, Pebble, Pitch	3130	2980	3000	2850
2	Odin Maurice Kain	Sheer, Weighted, Polyester, Fire Rated Porcelin, White, Ash, Storm, Marble, Quarry	3130	2980	3000	2850
2	Bali Nettex	Sheer, Weighted, Polyester, Fire Rated Ash, Smoke, Pearl, Snow, Storm, Black	3230	3080	3100	2950
2	Performer Nettex	3-Pass Lining, Selvage, Polyester/Acrylic, Fire Rated Ecru	n/a	2780	n/a	2650
3	Epic Nettex	Blockout, Selvage, Polyester/Acrylic, Fire Rated Ash, Smoke, Pearl, Alabaster, Stone, Ebony	n/a	2780	n/a	2650
3	Havana Nettex	Solid, Selvage, Polyester, Fire Rated Ecru, Cashew, Metal, Charcoal, Donkey, Onyx	n/a	2780	n/a	2650
4	Vesta Zepel	Triple Weave Dimout, Selvage, Polyester, Fire Rated Pearl, Shell, Shark, Elephant, Raven, Ebony	n/a	2780	n/a	2650
4	Allusion Zepel	Sheer, Selvage, Linen/Cotton/Polyester, Fire Rated Pearl, Limestone, Silver, Cookie, Liquorice, Nougat	n/a	2780	n/a	2650

# Surcharges

EXCEEDS MAXIMUM DROP	PRICE
Maximum Drop to 4500 mm	Add an additional 35% of the Fabric and Lining cost
4500 mm to 6000 mm	Add an additional 100% of the Fabric and Lining cost

# Warranty Limits

No specific warranty limits are set for curtains because of the allowances for various drops and widths. While fabric rolls have varying maximum drops, if a curtain surpasses the maximum drop, it will typically feature a 70mm sewn hem and a vertical fabric join.

# **Product Warranty**

STRUCTURAL	FABRIC	COMPONENTS
5 Years	5 Years	5 Years







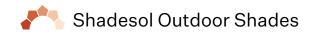
•							
BRACKETS	PRICE	ZIPSCREEN	ZIPSCREEN EXTREME	WIRE GUIDE	WIRE GUIDE EXTREME	STRAIGHT DROP	PIVOT ARM
Stainless Steel Open Brackets	\$42.40 Pair	✓	-	✓	-	<b>✓</b>	-
DECORATIVE COVERS	PRICE	ZIPSCREEN	ZIPSCREEN EXTREME	WIRE GUIDE	WIRE GUIDE EXTREME	STRAIGHT DROP	PIVOT ARM
Full Cassette Box 120	\$63.10 / Linear Metre	<b>✓</b>	-	<b>✓</b>	-	✓	-
Full Cassette Extreme 190	\$1254.00 Flat Rate	-	<b>✓</b>	-	<b>✓</b>	-	-
Semi Cassette	\$51.45 / Linear Metre	<b>✓</b>	-	<b>✓</b>	-	✓	✓
Fascia	\$44.55 / Linear Metre	<b>✓</b>	✓	<b>✓</b>	✓	<b>✓</b>	✓
WEIGHT BARS	PRICE	ZIPSCREEN	ZIPSCREEN EXTREME	WIRE GUIDE	WIRE GUIDE EXTREME	STRAIGHT DROP	PIVOT ARM
F56 HD Weight Bar	Incl. SQM Price	<b>✓</b>	-	<b>✓</b>	-	<b>✓</b>	-
F72 HD Weight Bar	\$39.75 / Linear Metre	<b>✓</b>	<b>✓</b>	✓	✓	<b>✓</b>	✓
COLOURS	PRICE	ZIPSCREEN	ZIPSCREEN EXTREME	WIRE GUIDE	WIRE GUIDE EXTREME	STRAIGHT DROP	PIVOT ARM
Custom Powder Coat	\$17.50 / Linear Metre	✓	✓	<b>✓</b>	✓	<b>✓</b>	✓
CRANK & SPRING OPERATION	PRICE	ZIPSCREEN	ZIPSCREEN EXTREME	WIRE GUIDE	WIRE GUIDE EXTREME	STRAIGHT DROP	PIVOT ARM
Gear Box & Crank Handle (Available in 1000mm, 1500mm, 2000mm)	\$85.90 / Unit	<b>✓</b>	-	<b>✓</b>	-	<b>✓</b>	-
Spring Control	Incl. SQM Price	<b>✓</b>	-	-	-	-	-
ROLLEASE ACMEDA MOTORS	PRICE	ZIPSCREEN	ZIPSCREEN EXTREME	WIRE GUIDE	WIRE GUIDE EXTREME	STRAIGHT DROP	PIVOT ARM
Automate FT S60 (Suitable for shades under 15m2, Hard-wired)	\$196.10 / Each	<b>✓</b>	-	<b>✓</b>	-	<b>✓</b>	<b>✓</b>
Automate X50 (Suitable for Extremes under 35m2, Hard-wired)	\$254.40 / Each	-	✓	-	✓	-	-
ROLLEASE ACMEDA CHARGERS	PRICE	ZIPSCREEN	ZIPSCREEN EXTREME	WIRE GUIDE	WIRE GUIDE EXTREME	STRAIGHT DROP	PIVOT ARM
Molex with Plug	\$63.60 / Each	<b>✓</b>	✓	✓	✓	<b>✓</b>	✓
Wind & Sun Sensor (Solar)	\$137.80 / Each	<b>✓</b>	<b>✓</b>	✓	✓	<b>✓</b>	<b>✓</b>
Wind & Sun Sensor Charger Cable	\$10.50 / Each	<b>✓</b>	<b>✓</b>	<b>✓</b>	<b>✓</b>	<b>✓</b>	<b>✓</b>

#### Please Note:

• All prices are in AUD and are EX GST





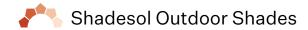


Carona 900							
ROLLEASE ACMEDA REMOTES & HUB	PRICE	ZIPSCREEN	ZIPSCREEN EXTREME	WIRE GUIDE	WIRE GUIDE EXTREME	STRAIGHT DROP	PIVOT ARM
Push 5 Channel	\$42.40 / Each	<b>✓</b>	✓	✓	<b>✓</b>	<b>✓</b>	<b>✓</b>
Push 15 Channel	\$47.70 / Each	<b>✓</b>	✓	<b>✓</b>	✓	✓	<b>✓</b>
Push 1 Channel	\$50.00 / Each	<b>✓</b>	✓	<b>✓</b>	<b>✓</b>	✓	✓
Push Pro	\$153.00 / Each	<b>✓</b>	✓	<b>✓</b>	✓	✓	✓
RF White 5-Channel Wall Remote	\$70.00 / Each	<b>✓</b>	✓	<b>✓</b>	✓	<b>✓</b>	<b>✓</b>
Pulse Hub (Suitable for all ARC motors)	\$169.60 / Each	<b>✓</b>	✓	<b>✓</b>	<b>✓</b>	✓	<b>✓</b>
Repeater	\$58.30 / Each	<b>✓</b>	✓	<b>✓</b>	✓	<b>✓</b>	✓
SOMFY MOTORS	PRICE	ZIPSCREEN	ZIPSCREEN EXTREME	WIRE GUIDE	WIRE GUIDE EXTREME	STRAIGHT DROP	PIVOT ARM
Altus 50 RTS 6/32 (Up to 6m2, Hard-wired)	\$490.60 / Each	<b>✓</b>	-	<b>✓</b>	-	✓	<b>✓</b>
Altus 50 RTS 25/17 (Between 6-8m2, Hard-wired)	\$588.41 / Each	<b>✓</b>	-	<b>✓</b>	-	✓	<b>✓</b>
Altus 50 RTS 40/17 (Between 9 -10m2, Hard-wired)	\$668.37 / Each	<b>✓</b>	-	<b>✓</b>	-	✓	<b>✓</b>
Altus 50 RTS 50/12 (Over 10m2, Wire Guide Extreme only, Hard-wired)	\$767.04 / Each	-	✓	-	✓	-	-
SOMFY CHARGERS	PRICE	ZIPSCREEN	ZIPSCREEN EXTREME	WIRE GUIDE	WIRE GUIDE EXTREME	STRAIGHT DROP	PIVOT ARM
Eolis RTS Sun & Wind Sensor	\$147.90 / Each	✓	✓	<b>✓</b>	✓	✓	<b>✓</b>
SOMFY REMOTES	PRICE	ZIPSCREEN	ZIPSCREEN EXTREME	WIRE GUIDE	WIRE GUIDE EXTREME	STRAIGHT DROP	PIVOT ARM
Situo 1 Channel	\$77.40 / Each	<b>✓</b>	<b>✓</b>	<b>✓</b>	✓	✓	<b>✓</b>
Situo 5 Channel	\$116.53 / Each	<b>✓</b>	<b>✓</b>	<b>✓</b>	<b>✓</b>	✓	<b>✓</b>
Connexoon Window RTS	\$171.00 / Each	<b>✓</b>	✓	✓	✓	<b>✓</b>	<b>✓</b>
HVG MOTORS	PRICE	ZIPSCREEN	ZIPSCREEN EXTREME	WIRE GUIDE	WIRE GUIDE EXTREME	STRAIGHT DROP	PIVOT ARM
Linx Volt Torque (Up to 15m2, Battery-operated)	\$305.00 / Each	~	-	<b>✓</b>	-	<b>✓</b>	<b>✓</b>
HVG CHARGERS	PRICE	ZIPSCREEN	ZIPSCREEN EXTREME	WIRE GUIDE	WIRE GUIDE EXTREME	STRAIGHT DROP	PIVOT ARM
Linx Volt Recharge Cable 3M USB C-Type	\$11.20 / Each	<b>✓</b>	-	<b>✓</b>	-	<b>✓</b>	<b>✓</b>
Linx External Charging Port 150mm USB C-Type	\$16.75 / Each	<b>✓</b>	-	<b>✓</b>	-	<b>✓</b>	<b>✓</b>
Linx Volt Solar Panel with Cover	\$106.00 / Each	<b>✓</b>	-	<b>✓</b>	-	<b>✓</b>	<b>✓</b>

Please Note:
• All prices are in AUD and are EX GST







3							
HVG REMOTES & HUB	PRICE	ZIPSCREEN	ZIPSCREEN EXTREME	WIRE GUIDE	WIRE GUIDE EXTREME	STRAIGHT DROP	PIVOT ARM
Linx Hand Held 1 Channel	\$44.50 / Each	✓	-	✓	-	✓	✓
Linx Hand Held 15 Channel	\$77.00 / Each	<b>√</b>	-	<b>√</b>	-	✓	✓
Linx Hub	\$305.00 / Each	<b>√</b>	-	<b>√</b>	-	<b>√</b>	✓
TWO WHISPERTECH MOTORS	PRICE	ZIPSCREEN	ZIPSCREEN EXTREME	WIRE GUIDE	WIRE GUIDE EXTREME	STRAIGHT DROP	PIVOT ARM
10 Nm Whispertech Motor (Battery-operated)	\$44.50 / Each	✓	-	✓	-	-	-
TWO WHISPERTECH CHARGERS	PRICE	ZIPSCREEN	ZIPSCREEN EXTREME	WIRE GUIDE	WIRE GUIDE EXTREME	STRAIGHT DROP	PIVOT ARM
USB-C Charger with Magnetic USB-C Connector. (A USB-C Connector will be provided for every Whispertech motorised blind. Adaptor not included).	\$15.00 / Each	<b>v</b>	-	<b>v</b>	-	-	-
TWO WHISPERTECH REMOTE & HUB	PRICE	ZIPSCREEN	ZIPSCREEN EXTREME	WIRE GUIDE	WIRE GUIDE EXTREME	STRAIGHT DROP	PIVOT ARM
Whispertech Remote 6 Channel	\$15.00 / Each	✓	-	<b>√</b>	-	-	-
Bond Bridge Hub	\$190.00 / Each	<b>√</b>	-	✓	-	-	-
EXTRAS	PRICE	ZIPSCREEN	ZIPSCREEN EXTREME	WIRE GUIDE	WIRE GUIDE EXTREME	STRAIGHT DROP	PIVOT ARM
Ultra Lock (Includes Ultra Seal)	\$50.35 / Unit	<b>√</b>	-	-	-	-	-
Adjustable Pull Stick (1m to 1.9m)	\$24.40 / Each	<b>√</b>	-	-	-	-	-
Stand Out Bracket - Foot	\$9.55 / Each	<b>√</b>	<b>√</b>	<b>√</b>	<b>√</b>	<b>√</b>	<b>√</b>
U Mounting Rail	\$7.00 / Linear Metre	<b>√</b>	<b>√</b>	-	-	-	-
Face Fit Rail (all standard colours)	\$15.40 / Linear Metre	<b>√</b>	<b>√</b>	-	-	-	-
50 x 50 - 3mm Post (white, black, mill, custom colours)	\$22.80 / Linear Metre	<b>√</b>	<b>√</b>	<b>√</b>	<b>√</b>	<b>√</b>	<b>√</b>
50 x 100 - 3mm Post (white, black, mill, custom colours)	\$26.50 / Linear Metre	<b>√</b>	<b>√</b>	<b>√</b>	<b>√</b>	<b>√</b>	<b>v</b>
25 x 25 - 3mm Angle (white, black, mill, custom colours)	\$7.95 / Linear Metre	<b>√</b>	<b>√</b>	<b>√</b>	<b>√</b>	<b>√</b>	<b>√</b>
50 x 25 - 3mm Angle (white, black, mill, custom colours)	\$11.70 / Linear Metre	<b>√</b>	<b>√</b>	<b>√</b>	✓	<b>v</b>	<b>√</b>
50 x 50 - 3mm Angle (white, black, mill, custom colours)	\$15.90 / Linear Metre	<b>√</b>	<b>√</b>	<b>√</b>	<b>√</b>	<b>v</b>	✓
50 - 3mm Flat Bar	\$10.60 / Linear Metre	<b>√</b>	<b>√</b>	<b>√</b>	<b>√</b>	<b>v</b>	<b>√</b>
100 - 3mm Flat Bar	\$15.92 / Linear Metre	<b>√</b>	<b>√</b>	<b>√</b>	<b>√</b>	<b>v</b>	<b>√</b>
Zipscreen Fasteners	\$65.00 / Bag of 500	<b>√</b>	<b>√</b>	-	-	-	-

#### Please Note:

• All prices are in AUD and are EX GST







REWORK	PRICE
Cut Down	\$94.50 / Shade
Reskin	Total m2 item cost x your Group fabric price + \$95.40 rework charge
Other or Additional Work/Parts Required for a Cut Down or Reskin	\$POA

#### Please Note:

All prices are in AUD and are EX GST







## **Shadesol Outdoor Shades**

#### **Fabrics**

ALL C	ALL COLOURS AVAILABLE			
GROUP	FABRIC			
1	X-Weave 5% Solar View			
2	X-Weave 1% Visiontex View 85% Ricky QM5 Kleenscreen			
3	Visiontex Plus 94% Visiontex Ultra 99% Outlook Mode 95%			
4	Mode Privacy 99% Visiontex Extreme Mode Zero			

SWATCHED FABRICS				
GROUP FABRIC				
1	X-Weave 5% Ebony, Charcoal, Flint, Monument, Woodland Grey, Shale Grey, Paperbark, Surf Mist, Snow			
2	X-Weave 1% Ebony, Charcoal, Monument			

# Warranty Limits

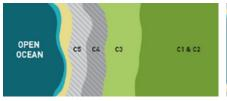
INSTALLATION	MAX WIDTH (MM)	MAX HEIGHT (MM)	MAX SQUARE METRE
Zipscreen	5800	4000	15
Zipscreen Extreme	7000 6000	4000 5000	35
Wire Guide	5800	4000	15
Wire Guide Extreme	7000 6000	4000 5000	35
Straight Drop	5800	4000	15
Pivot Arm	4500	3000	13.5

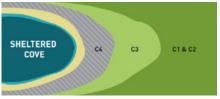
#### **Product Warranty**

STRUCTURAL	FABRIC	MOTOR	COMPONENTS	STANDARD FINISH	CUSTOM FINISH
1-5 Years	10 Years	5 Years	5 Years	5 Years	1 Year

As specified in the Australian Standard AS 4312-2008, the below outlines corrosive zone classes - C1, C2, C3, C4 and C5. Each Shadesol system uses an aluminium tube, which is in accordance with Zones C1 to C3 and is backed with a 5-year structural warranty.

CLASS	DISTANCE FROM SHORE	STRUCTURAL WARRANTY
C5	0-100 m (Open Ocean)	1 Year
C4	Sheltered Cove 0-100 m   Open Ocean 100 m - 1 km	1 Year
C3	Sheltered Cove 100 m - 1km   Open Ocean 1 km - 50 km	5 Years
C2	50 km and beyond - non-heated or air-conditioned building	5 Years
C1	Continually heated or air-conditioned building	5 Years





- Fabrics ordered outside of the available range may need to be ordered in, which could lead to an extended lead time for your
- Extreme product blind widths up to 6m can have a maximum drop of 5m. Blind widths over 6m (max 7m) can have a maximum drop of 4m
- Standard structural warranty varies based on the proximity to the coastal water





#### Warranty Product Specific Terms & Conditions

At TWO Australia, we are committed to delivering quality in every product we make. Our meticulous manufacturing process is designed to meet the highest standards of craftsmanship and precision. Each item undergoes rigorous inspection and alignment checks to ensure optimal performance. We only use the finest components, fabrics, and paint finishes to guarantee superior durability and aesthetic appeal.

To facilitate the efficient processing of customer claims, please ensure that your clients are aware of the following product-specific warranties.



#### **Highprofile & Weatherwell Shutters**



Shutters crafted from natural timber may exhibit unique characteristics such as grain patterns or blemishes inherent to their natural source. It is important to note that these features are not considered defects or grounds for warranty claims. We carefully choose finishes for our products that are of high quality and are durable.

The warranty does not cover the following factors:

- Variations in colour between different manufacturing batches of paint or stain finishes.
- Natural variations in appearance due to artificial or natural lighting.
- The influence of moisture, heat, light, and weather exposure.
- Environmental conditions like pollutants, acid rain, or corrosive substances affecting finishes.
- Damage, corrosion, wear, deterioration, or failure of standard components in coastal applications or specific climates.



#### Colourvue Roller Blinds & Curtains

The warranty does not cover the following factors:

- Colour variations between dye lots or batches.
- Damage from misuse, accidents, alterations, incorrect installation, incorrect cleaning, or lack of maintenance leads to product failure.
- General wear and tear, including fading over the product's lifetime or exposure to unsuitable conditions or extreme outdoor elements.
- Roller blinds measuring over 3m wide x 3m drop.



#### **Shadesol Outdoor Shades**

All Shadesol outdoor shade products have been tested to withstand up to 50kph winds and are warranted up to this wind limit. We recommend installing a wind sensor for applications that may experience above 50 kph winds. The warranty will be voided if the product fails due to high wind speeds.

The warranty does not cover the following factors:

- · Colour variations between dye lots or batches.
- Damage from misuse, accidents, alterations, incorrect installation, incorrect cleaning, or lack of maintenance leads to product failure.
- General wear and tear, including fading over the product's lifetime or exposure to unsuitable conditions or extreme outdoor elements.
- · Shades measuring over the warranty limits
- Shades damaged by wind, gusts or squalls. Automated wind sensors are recommended to only be utilised as a safety measure, but never to be relied upon.

#### Please Note:

Any product ordered outside of warranty guidelines/limits are not protected against freight damage due to the nature of specifications and packaging.



#### Warranty General Terms & Conditions

- 1. Definitions in the Warranty Terms & Conditions
- 1.1 'TWO Australia means TWO Australia (ABN: 96 125 805 389):
- 1.2 'Customer' means the person or entity that acquires the Products and/or the Applicant on the TWO Australia Credit Account Application annexed hereto (where applicable);
- 1.3 'ACL' means the Australian Consumer Law contained in the Competition and Consumer Act 2010;
- 1.4 'Products' means the goods and services supplied by TWO Australia to the Customer to whom these Terms & Conditions of Sale apply:
- 2. Manufacturer's Warranty
- 2.1 In addition to the Customer's rights under the ACL (if any), TWO Australia warrants that the Products will perform in accordance with TWO Australia's specifications for a period of 5 years from the completion of manufacture, with the exception of custom powder coat finishes applied to the Products, which carry a 1-year warranty ("Manufacturer's Warranty"). The Manufacturer's Warranty is subject to the conditions set out herein and clause 3.
- 2.2 The Manufacturer's Warranty does not affect any rights a Customer may have under the ACL (if applicable) and sits alongside the ACL, which cannot be excluded.
- 2.3 The Customer
- (a) warrants that all information supplied to TWO Australia in relation to the supply of Products is true and accurate and acknowledges that TWO Australia has relied on that information for the manufacture and supply of those Products;
- (b) acknowledges that TWO Australia has not made any representation or warranty concerning the performance of the Products or the suitability of the Products for the site at which the Products are to be installed:
- (c) acknowledges that all data, dimensions, specifications, recommendations, illustrations, drawings and weights provided by TWO Australia to the Customer or otherwise contained in product guides, fact sheets, price lists and other marketing material are approximate only and have not been relied upon by the Customer.
- (d) Acknowledges
- 2.4 Any recommendations made to Customers who are purchasing the Products for the purposes of on-selling them are to be used as guides only, and it is the Customer's sole responsibility to wholly consider the Products and their suitability for the end-user. The Customer indemnifies TWO Australia and its officers, employees and agents in respect of all claims relating to any recommendations made by TWO Australia.
- 2.5. To make a claim under the Manufacturer's Warranty, the Customer must notify TWO Australia in writing of their claim and provide sufficient information to enable TWO Australia to identify the issue, together with proof of purchase. The Customer must then clearly label and identify the Products with the Customer's name and address and return the Products to TWO Australia at the Customer's expense so that TWO Australia may inspect the Products and conduct an assessment of the claim.
- 2.6. The Customer must install the Products in accordance with the specific requirements detailed in documentation provided by TWO Australia and ensure the Product has been installed by a person suitably qualified to perform the works required (where applicable). TWO Australia will not be liable for any damage, costs or expenses incurred arising from the inadequate or improper installation of the Products.
- 3. Warranty Exclusions and Limitations
- 3.1 To the fullest extent permitted by law, but subject always to clause 2.2, the Manufacturer's Warranty does not apply to:
- (a) Products which the Customer has requested be manufactured outside specification or recommendation after TWO Australia has notified the Customer in writing that the requested Products exceed specification or recommendation and may not be fit for purpose. To the maximum extent permitted by law,

- TWO Australia accepts no liability as to the structure or performance of those Products or for any structure, infrastructure or other attachment to which the Products are connected;
- (b) Fair and reasonable wear and tear;
- (c) Damage to the Products resulting from accidents, negligence, misuse or improper installation by the Customer or any third party;
- (d) The Customer's failure to follow instructions from a person qualified to install the Products or a registered builder;
- (e) Damage to the Products resulting from the alteration of pre-set operating parameters resulting from acts of nature, accidents, negligence, improper installation by the Customer or any third party or any misguidance by the Customer;
- (f) Damage or degradation in performance of the Products where alteration, repairs, adjustments or additions have not been made by a person suitably qualified (where applicable);
- (g) Deterioration of finished surfaces due to exposure to ocean salt spray or other corrosive atmospheres including hazardous industrial processes;
- (h) Damage or deterioration caused by the application of a coating agent for the purpose of cleaning that has not been recommended by TWO Australia in writing:
- (i) Labour, access, third party or electrical costs borne by the Customer to complete repairs, maintenance or replacement of components that make up the Product supplied by TWO Australia;
- (j) Any component added to a TWO Australia product that wasn't supplied by TWO Australia, including motorisation componentry;
- (k) Slight colour variations of paint, powder coat and fabric between colour selection samples and finished Product and also between components and profiles;
- (I) Changes to the material and finished surfaces due to the natural reaction to the environment;
- (m) Interference between radio signals from components within the Product caused by external factors, including radio signals in the vicinity of the Product or electronic systems that the Product is connected to;
- (n) Water damage to electrical components or materials that make up a finished Product caused by the Customer or any third party.
- 3.2 TWO Australia may choose to use different componentry in the manufacture and supply of Products to those set out in the specifications or the most current price list published by TWO Australia if, in the opinion of TWO Australia;
- (a) the replacement componentry is equal or equivalent quality; or
- (b) those components set out in the specifications or the most current price list published by TWO Australia are not available for supply to TWO Australia within a reasonable time.
- 3.3 To the full extent permitted by law, but subject always to clause 2.2, TWO Australia will not be liable to any person in respect of personal injury, incidental damages, consequential losses, loss of profit, costs or business interruption, loss of opportunities or any other claims whatsoever arising from:
- (a) Any use of, or incidental to, the Products or arising out of TWO Australia's negligence or breach of the Sales Agreement;
- (b) A Customer's or end user's reliance on advice given by TWO Australia in relation to the installation of Products.
- 3.4 Hand written orders will be accepted, however TWO Australia is not required to seek clarification of any handwritten Order provided by a Customer to TWO Australia and will not bear any liability in relation to incorrect interpretation of a handwritten order.
- 3.5 Where TWO Australia has agreed to re-take possession of Products returned to TWO Australia under a warranty claim, TWO Australia will not be taken to have admitted liability for that warranty claim until it has inspected the Product and provided notice of acceptance of the claim to the Customer.

